

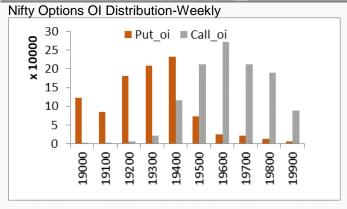
Daily Derivative Report

05TH Oct 2023

Nifty Futures	View
Nifty Active Futures	19469.00
Nifty Active Futures OI	1,04,19,000
Change in OI	334600
Premium / Discount	33.00
Inference	Short Build up

Volatility						
India VIX Index	11.65					
Nifty ATM Call IV	13.26					
Nifty ATM Put IV	12.2					
PCR Index Options	0.96					
PCR F&O Total	0.88					

BankNifty Futures V	iew
BankNifty Active Futures	44214.00
BankNifty Active Futures OI	26,60,190
Change in OI	611505
Premium / Discount	250.00
Inference	Short Build up



HIGHLIGHTS:

Nifty futures yesterday closed at 19469 on a negative note with 3.32% Increase in the open interest indicating Short Build Up.

Nifty Futures yesterday closed at a premium of 33 points compared to it's previous day premium of 43 points.

BankNifty yesterday closed at 44214 on a negative note with 29.85% Increase in open interest indicating Short Build Up.

BankNifty Futures yesterday closed at a premium of 250 points compared to its previous day premium of 222 points.

In Yesterday Trading Session FII's

Sold Index Futures to the tune of 560 CR,

Sold Index Option worth 40306 CR

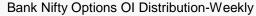
Sold Stock Futures to the tune of 7185 CR

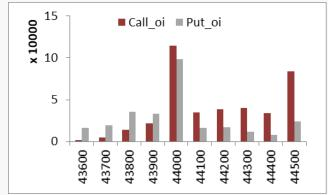
Net Sellers in the derivative segment to the tune of 48239 crores.

While in Cash Segment

FII Sold 4424 CR & DII Bought 1770 CR

India VIX index is at 11.65 v/s 11.79 ATM CE IV 13.26 & PE IV 12.20





Yesterday Index options PCR is at 0.96 as compared to 0.91

Nifty Put options OI distribution shows that 19400 has highest OI concentration followed by 19300 & 19200 which may act as support for current expiry.

Nifty Call strike 19600 followed by 19700 witnessed significant OI concentration and may act as resistance for current expiry.

BankNifty Put options OI distribution shows that 44000 has highest OI concentration followed 43800 which may act as support for current expiry.

BankNifty Call strike 44000 followed by 44500 witnessed significant OI concentration and may act as resistance for current expiry.

SECURITIES IN BAN PERIOD: DELTACORP, IBULHSGFIN MANAPPURAM

Stock Futures - Long Build

Symbol	Fut Price	% Chg	Open Interest	% Chg
ESCORTS	3211.50	2.21%	2050400.00	17.84%
INFY	1431.05	0.85%	23631600.00	7.20%
NAVINFLUOR	3847.05	0.15%	1263450.00	6.89%
RAMCOCEM	953.70	3.76%	3715350.00	6.82%

Stock Futures - Short Build Up

Symbol	Fut Price	% Chg	Open Interest	% Chg
AXISBANK	997.75	-4.46%	52965625.00	24.97%
SBIN	587.20	-2.84%	95250000.00	18.23%
SIEMENS	3521.05	-1.86%	2284150.00	14.64%
PNB	80.05	-4.30%	292848000.00	12.47%



Nifty 50 Open Interest (OI) Dashboard

HIGHES	ST OPEN INTER	REST IN NIFT	Y 50 - STC	CKS CE & P	E
NIFTY 50	CE STRIKE	CE OI	СМР	PE Strike	PE OI
ADANIENT	2500	904800	2478.4	2000	591900
ADANIPORTS	900	1867200	829.3	800	956000
APOLLOHOSP	5200	195125	5073.55	5000	72625
ASIANPAINT	3400	1096600	3185.25	3100	391600
AXISBANK	1000	2028125	997.75	1000	1186250
BAJAJ-AUTO	5200	212500	4942	5000	89250
BAJAJFINSV	1600	807500	1536	1500	339500
BAJFINANCE	8000	611375	7872.25	7500	273125
BHARTIARTL	940	2641000	925	900	783750
BPCL	360	3259800	343	340	1663200
BRITANNIA	4600	222200	4554.45	4300	88600
CIPLA	1200	627250	1171.05	1200	247650
COALINDIA	300	11071200	289.5	280	3708600
DIVISLAB	3800	195000	3717.4	3700	89800
DRREDDY	5600	186250	5447.35	5500	69625
EICHERMOT	3500	430675	3411.5	3300	166075
GRASIM	2000	434150	1900.3	1800	190000
HCLTECH	1300	1466500	1236.1	1200	695800
HDFCBANK	1600	8394100	1537.05	1500	3241700
HDFCLIFE	640	719400	628.85	600	482900
HEROMOTOCO	3100	352200	2998.15	3000	151800
HINDALCO	500	2150400	475.8	450	861000
HINDUNILVR	2500	1511700	2510.7	2500	539100
ICICIBANK	1000	4820200	935.6	950	1853600
INDUSINDBK	1440	733000	1405.75	1400	804000

HIGHE	ST OPEN INTE	REST IN NIF	TY 50 - STO	CKS CE & P	<u>E</u>
NIFTY 50	CE STRIKE	CE OI	CMP	PE Strike	PE OI
INFY	1500	2762800	1431.05	1400	1328000
ITC	450	6915200	437.85	440	3446400
JSWSTEEL	800	1159650	760.25	750	697950
KOTAKBANK	1800	1619200	1732.35	1700	844400
LT	3100	839400	3028.5	2800	517500
LTIM	5500	104250	5197.9	5000	58050
M&M	1600	2100700	1525.1	1500	697200
MARUTI	11000	546500	10166.25	10000	155500
NESTLEIND	23000	31240	23039.05	22000	16000
NTPC	250	13404000	236.25	235	2532000
ONGC	190	18195100	183.65	180	4169550
POWERGRID	200	4953600	199.35	200	2728800
RELIANCE	2400	5278750	2320.8	2300	2286250
SBILIFE	1400	405750	1277.3	1300	213750
SBIN	600	18363000	587.2	550	4215000
SUNPHARMA	1200	1904700	1126.2	1100	260400
TATACONSUM	900	2464200	868.7	850	637200
TATAMOTORS	650	5256825	615.75	600	2783025
TATASTEEL	130	25481500	125.75	120	9196000
TCS	3600	1051225	3546.6	3500	425950
TECHM	1300	1188000	1211	1200	634800
TITAN	3300	538125	3182.8	3000	358125
ULTRACEMCO	8500	173000	8155	8000	72400
UPL	620	1825200	606.1	600	1184300
WIPRO	420	3669000	407.05	400	2962500

Participant wise Change in Open Interest for Today.

FII	TODAY	PREV DAY	NET	Net 1 Day Ago	DII	TODAY	PREV DAY	NET	Net 1 Day Ago
INDEX FUT	-6335	-8026	-71640	-65305	INDEX FUT	1651	3513	-16894	-18545
INDEX CALL	-12128	-57064	97467	109595	INDEX CALL	0	0	0	0
INDEX PUT	-33217	-124129	213129	246346	INDEX PUT	930	29022	137530	136600
STK FUT	-86163	18361	-212071	-125908	STK FUT	-1231	-5428	-1593227	-1591996
CLIENTS	TODAY	PREV DAY	NET	Net 1 Day Ago	PRO	TODAY	PREV DAY	NET	Net 1 Day Ago
CLIENTS INDEX FUT	TODAY -4870	PREV DAY 13200	NET 68642	Net 1 Day Ago 73512	PRO INDEX FUT	TODAY 9554	PREV DAY -8687	NET 19892	Net 1 Day Ago 10338
				, ,	_	_			
INDEX FUT	-4870	13200	68642	73512	INDEX FUT	9554	-8687	19892	10338

Inference:

Sold	6,355 Lots of Index Future,
Sold	12,128 Lots of Index Calls,
Sold	33,217 Lots of Index Puts,
Sold	86,163 Lots of Stock Future,

Daily Derivative Report

05TH Oct 2023

Disclosures:

The following Disclosures are being made in compliance with the SEBI Research Analyst Regulations 2014 (herein after referred to as the Regulations).

- 1. Axis Securities Ltd. (ASL) is a SEBI Registered Research Analyst having registration no. INH000000297. ASL, the Research Entity (RE) as defined in the Regulations, is engaged in the business of providing Stock broking services, Depository participant services & distribution of various financial products. ASL is a subsidiary company of Axis Bank Ltd. Axis Bank Ltd. is a listed public company and one of India's largest private sector bank and has its various subsidiaries engaged in businesses of Asset management, NBFC, Merchant Banking, Trusteeship, Venture Capital, Stock Broking, the details in respect of which are available on www.axisbank.com.
- 2. ASL is registered with the Securities & Exchange Board of India (SEBI) for its stock broking & Depository participant business activities and with the Association of Mutual Funds of India (AMFI) for distribution of financial products and also registered with IRDA as a corporate agent for insurance business activity.
- 3. ASL has no material adverse disciplinary history as on the date of publication of this report.
- 4. I/We, authors (Research team) and the name/s subscribed to this report, hereby certify that all of the views expressed in this research report accurately reflect my/our views about the subject issuer(s) or securities. I/We (Research Analyst) also certify that no part of my/our compensation was, is, or will be directly or indirectly related to the specific recommendation(s) or view(s) in this report. I/we or my/our relative or ASL or its Associate does not have any financial interest in the subject company. Also I/we or my/our relative or ASL or its Associates may have beneficial ownership of 1% or more in the subject company at the end of the month immediately preceding the date of publication of the Research Report. Since associates of ASL are engaged in various financial service businesses, they might have financial interests or beneficial ownership in various companies including the subject company/companies mentioned in this report. I/we or my/our relative or ASL or its associate does not have any material conflict of interest. I/we have not served as director / officer,employee, etc. in the subject company in the last 12-month period.

Research Team

Sr. No	Name	Designation	E-mail
1	Rajesh Palviya	Technical & Derivative Analyst - (Head)	rajesh.palviya@axissecurities.in
2	Rahil Vora	Derivative Analyst	rahil.vora@axissecurities.in
3	Hemang.Gor	Derivative Analyst	hemang.gor@axissecurities.in

- 5. ASL or its Associates has not received any compensation from the subject company in the past twelve months. I/We or ASL or its Associate has not been engaged in market making activity for the subject company.
- 6. In the last 12-month period ending on the last day of the month immediately preceding the date of publication of this research report, ASL or any of its associates may have:
 - i. Received compensation for investment banking, merchant banking or stock broking services or for any other services from the subject company of this research report and / or;
 - ii. Managed or co-managed public offering of the securities from the subject company of this research report and / or;
 - iii. Received compensation for products or services other than investment banking, merchant banking or stock broking services from the subject company of this research report;

ASL or any of its associates have not received compensation or other benefits from the subject company of this research report or any other third-party in connection with this report.

Term& Conditions:

This report has been prepared by ASL and is meant for sole use by the recipient and not for circulation. The report and information contained herein is strictly confidential and may not be altered in any way, transmitted to, copied or distributed, in part or in whole, to any other person or to the media or reproduced in any form, without prior written consent of ASL. The report is based on the facts, figures and information that are considered true, correct, reliable and accurate. The intent of this report is not recommendatory in nature. The information is obtained from publicly available media or other sources believed to be reliable. Such information has not been independently verified and no guaranty, representation of warranty, express or implied, is made as to its accuracy, completeness or correctness. All such information and opinions are subject to change without notice. The report is prepared solely for informational purpose and does not constitute an offer document or solicitation of offer to buy or sell or subscribe for securities or other financial instruments for the clients. Though disseminated to all the customers simultaneously, not all customers may receive this report at the same time. ASL will not treat recipients as customers by virtue of their receiving this report.

Daily Derivative Report

05TH Oct 2023

Disclaimer:

Nothing in this report constitutes investment, legal, accounting and tax advice or a representation that any investment or strategy is suitable or appropriate to the recipient's specific circumstances. The securities and strategies discussed and opinions expressed, if any, in this report may not be suitable for all investors, who must make their own investment decisions, based on their own investment objectives, financial positions and needs of specific recipient.

This report may not be taken in substitution for the exercise of independent judgment by any recipient. Each recipient of this report should make such investigations as it deems necessary to arrive at an independent evaluation of an investment in the securities of companies referred to in this report (including the merits and risks involved), and should consult its own advisors to determine the merits and risks of such an investment. Certain transactions, including those involving futures, options and other derivatives as well as non-investment grade securities involve substantial risk and are not suitable for all investors. ASL, its directors, analysts or employees do not take any responsibility, financial or otherwise, of the losses or the damages sustained due to the investments made or any action taken on basis of this report, including but not restricted to, fluctuation in the prices of shares and bonds, changes in the currency rates, diminution in the NAVs, reduction in the dividend or income, etc. Past performance is not necessarily a guide to future performance. Investors are advised to see Risk Disclosure Document to understand the risks associated before investing in the securities markets. Actual results may differ materially from those set forth in projections. Forward-looking statements are not predictions and may be subject to change without notice.

ASL and its affiliated companies, their directors and employees may; (a) from time to time, have long or short position(s) in, and buy or sell the securities of the company(ies) mentioned herein or (b) be engaged in any other transaction involving such securities or earn brokerage or other compensation or act as a market maker in the financial instruments of the company(ies) discussed herein or act as an advisor or investment banker, lender/borrower to such company(ies) or may have any other potential conflict of interests with respect to any recommendation and other related information and opinions. Each of these entities functions as a separate, distinct and independent of each other. The recipient should take this into account before interpreting this document.

ASL and / or its affiliates do and seek to do business including investment banking with companies covered in its research reports. As a result, the recipients of this report should be aware that ASL may have a potential conflict of interest that may affect the objectivity of this report. Compensation of Research Analysts is not based on any specific merchant banking, investment banking or brokerage service transactions. ASL may have issued other reports that are inconsistent with and reach different conclusion from the information presented in this report.

Neither this report nor any copy of it may be taken or transmitted into the United State (to U.S. Persons), Canada, or Japan or distributed, directly or indirectly, in the United States or Canada or distributed or redistributed in Japan or to any resident thereof. If this report is inadvertently sent or has reached any individual in such country, especially, USA, the same may be ignored and brought to the attention of the sender. This report is not directed or intended for distribution to, or use by, any person or entity who is a citizen or resident of or located in any locality, state, country or other jurisdiction, where such distribution, publication, availability or use would be contrary to law, regulation or which would subject ASL to any registration or licensing requirement within such jurisdiction. The securities described herein may or may not be eligible for sale in all jurisdictions or to certain category of investors.

The Disclosures of Interest Statement incorporated in this document is provided solely to enhance the transparency and should not be treated as endorsement of the views expressed in the report. The Company reserves the right to make modifications and alternations to this document as may be required from time to time without any prior notice. The views expressed are those of the analyst(s) and the Company may or may not subscribe to all the views expressed therein.

Copyright in this document vests with Axis Securities Limited.

Axis Securities Ltd, Unit No.1001, 10th Floor, Level-6, Q2 Building, Aurum, Q Parc, Plot No. 4/1, TTC, Thane – Belapur Road, Ghansoli, Navi Mumbai. – 400 710.Compliance Officer: Anand Shaha, Email: compliance.officer@axisdirect.in, Tel No: 022-42671582. SEBI-Portfolio Manager Reg. No. INP000000654



